

GLI Finance Limited Supplementary Document to the audited Consolidated Results for the year ended 31 December 2015

Figure 1.

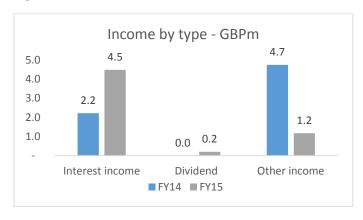


Figure 2.



Figure 3.



Figure 4.

Platforms by geographic split December 2014

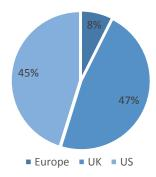


Figure 5.

Platforms by geographic split December 2015

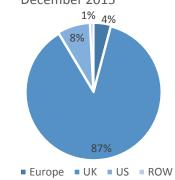


Figure 6.

Number of new loans processed by SME platforms



Figure 7.

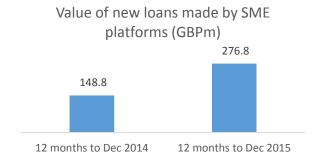


Figure 8.

